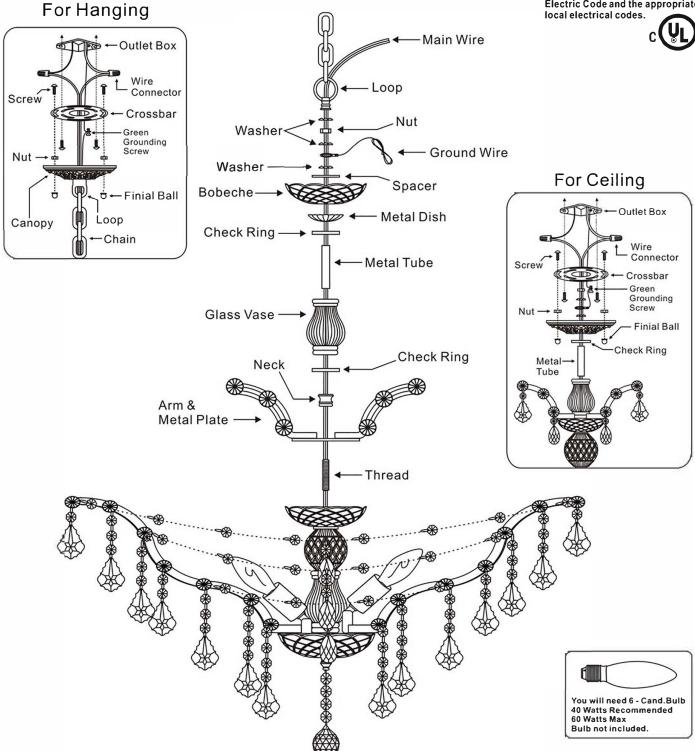


95 Cantiague Rock Road, Westbury NY 11590 ph:516.931.9090 fax: 516. 931.1254 info@crystorama.com www.crystorama.com

MODEL#:4439 ASSEMBLY AND DRESSING INSTRUCTIONS



All electrical components must be installed by a licensed electrician in accordance with the National Electric Code and the appropriate local electrical codes.



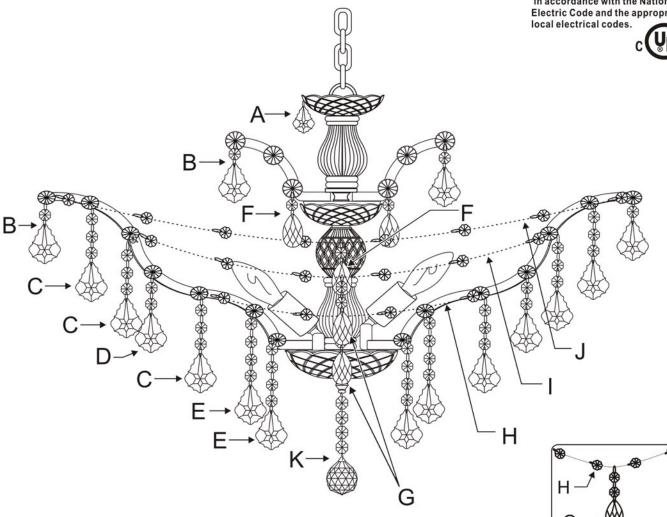


95 Cantiague Rock Road, Westbury NY 11590 ph:516.931.9090 fax: 516. 931.1254 info@crystorama.com www.crystorama.com

MODEL#:4439-GD-CL-MWP ASSEMBLY AND DRESSING INSTRUCTIONS



All electrical components must be installed by a licensed electrician in accordance with the National Electric Code and the appropriate local electrical codes.





50mm * 4sets

B=**●**

(14mm+63mm) * 18sets

C= ◆◆◆◆◆

(14mm*3+63mm)*36sets

D= ●●●

(14mm*2+63mm)*12sets

E= ****

(14mm*4+63mm)*24sets

F= **◆◆**

(14mm+50mm) * 18sets

G= ����

(14mm*2+50mm)*24sets

H= ***

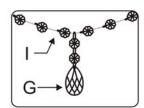
(14mm*4)*12sets

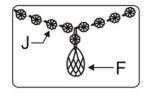
|= ****

(14mm*6)*12sets

K= ----

(14mm*4+40mm)*1pc





2011/11/14-V002-P 2/2