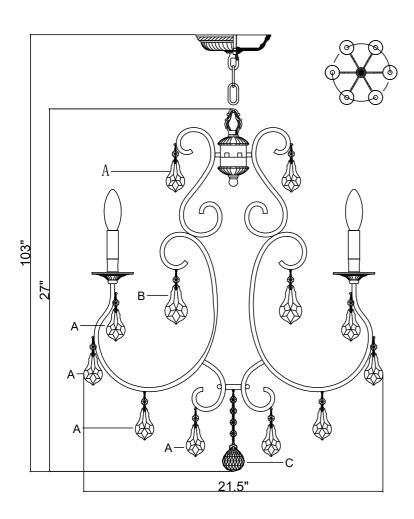
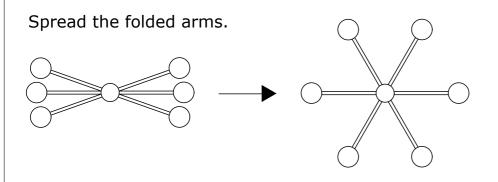
CRYST@RAMA



LIGHTING THE WAY FOR SIXTY YEARS

ASSEMBLY INSTRUCTION MODEL #5016OSCLMWP







All electrical components must be installed by a licensed electrician in accordance with the National

Electric Code and the appropriate



You will need 6- Candelabra Base Bulb 40 Watts recommended 60 Watts Max. USE LED BULBS FOR EXTENDED USE

The fixture is Damp rated

HOW TO INSTALL:

Place the fixture parts on a soft cloth-covered platform before installation of fixture.

- 1. Install the mounting bar onto the outlet box.
- Spread the arms out equally.
 Place the distributor box cap over the top of arms.
 Make sure the slot fits over the arm.
- 3. Place the cover over the distributor box kit and secure with fixture loop.
- 4. Decide the desired hanging height and adjust the chain to the correct length.
- 5. Insert the connector in between the bottom of arm. Secure it with ball nuts.
- Raise the fixture up and do the wire connection. Attach the canopy over the mounting bar and secure with thread and nut.
- 7. Place the candle sleeve and bobeche over the socket.
- 8. Dress the crystals as illustrated.

Crystal Sets

A. 30 Sets. (1)14mm + (1)63mm B. 6 Sets. (1)14mm + (1)76mm C. 1 Piece. (4)14mm + AS8-40mm

WARNING:This product can expose you to Lead, which is known to the State of California to cause cancer and/or birth defects or reproductive harm.For more information go to www.p65warnings.ca.gov





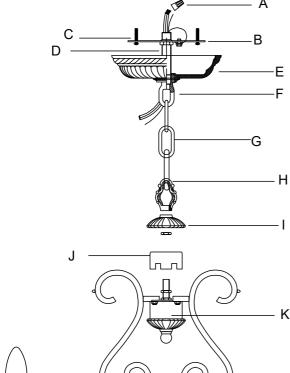
LIGHTING THE WAY FOR SIXTY YEARS

ASSEMBLY INSTRUCTION MODEL #5016OSCLMWP

Part Number

Part Numbers

- A. (2)-Wire Connector
- B. (1)-Mounting bar
- C. (2)-Mounting Screw
- D. (1)-Thread and nut
- E. (1)-Canopy (W5 3/4"xH1 1/4")-XSN5013OSCAN5.75IN
- F. (1)-Collar Loop & ring
- G. (1)-Chain (4.0mmx72")-XSN5016OSCHA4MM
- H. (1)-Fixture Loop
- I. (1)-Cover
- J. (1)-Distributor box cap
- K. (1)-Distributor box kit
- L. (6)-Metal candle sleeve; H2.17"-XSN5011OSMCDL2IN
- M. (6)-White plastic candle sleeve-XSN5011OSPCDL2IN
- N. (6)-Holder
- O. (6)-Bobeche; Ø3 1/8"-XSN5011OSBOB3IN
- P. (6)-Arm
- Q. (36)-Eyelet-XSU5011OSEYE
- R. (1)-Connector
- S. (6)-Ball nut



Outlet Box -

