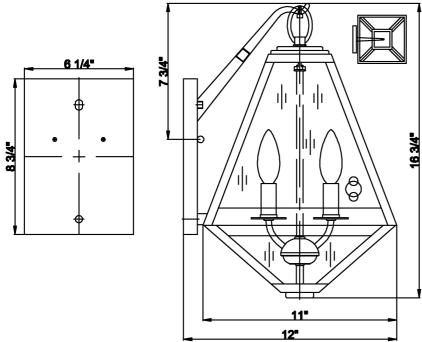
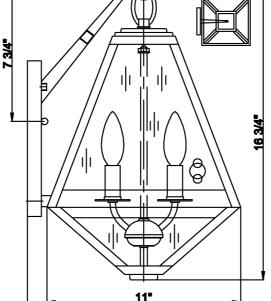
# CRYST@RAMA

### ASSEMBLY INSTRUCTION MODEL# GLA-9722-OP-BC







All electrical components must be installed by a licensed electrician in accordance with the National Electric Code and the appropriate local electrical codes.

LISTED



You will need 2 - Cand.Bulb

40 Watts Recommended

60 Watts Max

USE LED BULBS FOR EXTENDED USE

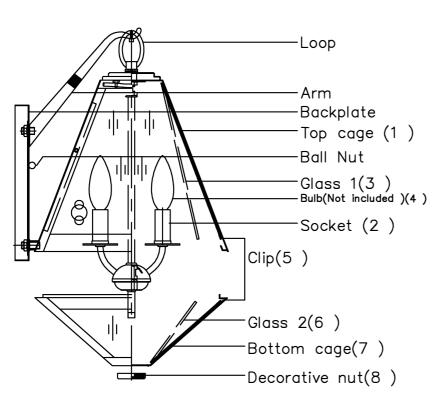
California T24 JA8-2016 Qualified: Satco

(S9618); 5 watt LED Medium Base

recommended. Bulb not included

### How to Install

- 1. To install glass panels, separate the Bottom Cage (7) and the Top Cage (1), by removing the Decorative Nut (8).
- 2. Bend glass Clip (5) and slide Glass #1(3) into the Top Cage (1) and Glass # 2(6) into the Bottom Cage (7).
- 3. Bend glass Clip (5) to secure Glass # 1(3) and Glass # 2(6)
- 4. Install the bulb (4) to the socket (2).
- 5. Connect the Bottom Cage (7) and the Top Cage (1), by screwing in Decorative Nut (8) to secure cage.
- 6. The backplate of the fixture can now be mounted to the wall. • Replacement Glass installation:
- 1 .Follow instructions # 1 through # 3 above to install new glass. Complete by connecting the Bottom Cage (7) and the Top Cage (1) by screwing in Decorative Nut (8) to secure cage. Bulb replacement:
- 1. Separate the Bottom Cage (7) and the Top Cage (1), by removing Decorative Nut (8).
- 2. Install the bulb (4) into the socket
- 3. Complete by connecting the Bottom Cage (7) and the Top Cage (1) by screwing in Decorative Nut (8) to secure cage.



WARNING: This product can expose you to Lead, which is known to the State of California to cause cancer and/or birth defects or reproductive harm. For more information go to www.P65Warnings.ca.gov

## **CRYST** RAMA

LIGHTING THE WAY FOR SIXTY YEARS

ASSEMBLY INSTRUCTION MODEL# GLA-9722-OP-BC

## Part Number

- A. (1)—Mounting hardware
- B. (1)—Loop; (XNO9701BCLOO)
- C. (1)-Arm
- D. (1)—Backplate; W6.25"XH8.75"
- E. (1)-Top cage
- F. (2)—Ball Nut; (XNO9722BCBANUT)
- G. (4)-Glass 1; (3"+9.84")X9.5"; (XNO97220PGLA9.5IN)
- H. (2)—Bulb (Not included)
- I. (2)—Candle sleeves; Ø0.75X2"; (XN09702BCCDL2IN)
  J. (4)—Glass 2; (1.8"+9.76")X5.25"; (XN097220PGLA5.25IN)
- K. (1)—Bottom cage
- L. (1)—Decorative nut;  $\phi$ 40X8mm; (XNO9701BCFIN)

